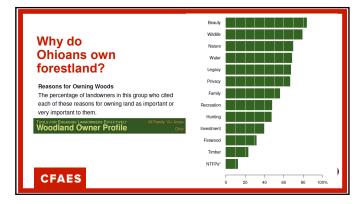



Woodland Benefits!

- Why do you own Your Woodlands?
- What are some of the benefits that you hope to receive from your woodlands?
- How do you plan to get there?







Tip #1. Explore your options

- Even if timber is an option that you are considering:
- You may only be able to harvest timber from your woodland once in your lifetime •





Tip #1. Explore your options

- Aesthetics and Recreation
 - Personal use
 - Income opportunities
 - Camp sites Cabins




- Products for farm/home use
 - Fuel wood
 - Lumber Fence posts
 - Food
 - CFAES

Tip #1. Explore your options

- Non-Timber Forest Products
- Medicinal Herbs
 - e.g. Ginseng and goldenseal
 - Edibles

.

- Maple syrup, mushrooms, berries, nuts and wild game
- Native plants for landscaping Keys to Success:





Forestr



Tip #1. Explore your options

Wildlife

- Personal Use
 Hunting
 - Viewing
 - Photography
 - Maintaining Diversity
- Income Opportunities
 Hunting leases
 - Camp sites
 - Cabin rentals

CFAES





TIP # 2: Develop a Plan to help you reach your goals

- Helps you to refine your objectives and to set reasonable goals.
- Helps you to focus Time, Interest, Money and Energy to accomplish Goals
- May be needed to get a property tax reduction (OFTL and CAUV) and to be eligible for cost-share on projects (EQIP-Environmental Quality Incentives Program)

Division Forestry





What's in a forest management plan?

- Description of the Property and Forest Resources
- Goals and Objectives
 - Property Stand
- Activity Schedule

	Stand number	Acres	Site Quality	Cover Type	Description	Objective	Activity Needed	
	1	5	1 Excellent	White Pine Plantation	2 year old	Grow High Quality White Pine	Protect from deer until over 5 ft. Thin at age 15	
	2	10	2 Good	Mixed Hardwood	40 years old	Produce High quality timber and Mast for wildlife	Treat grapevines on potential Crop Trees, Release grap Trees	
CFAES	3	25	3 Good	Mixed Oak	85 years, Previously High graded.	Provide turkey habitat and	Credate 12 to 1 acred J openings to provide habitat and regenerate	

How many Ohio's Have A Plan?

17% of the landowners in this group have received advice or information about care, management or protection of their woodland in the past five years.

State or local government employee	11%	Have management plan	12%
Federal government employee	3%	Have green certification	0%
Private consultant	8%	Have easement	5%
Another landowner	1%	Have cost-share	8%
Family member or friend	4%	Have cost-shale	070
Other	0%		
		Woodland Owner Profile	Al Farst







Tip #3: Know what you have! A good inventory:

- Is needed for a forest management plan.
- Helps you to identify resources and options.
 Timber value and future potential
 - Wildlife Habitat
 - Potential sites for non-timber forest products
- Helps you to set realistic goals for your woodland.

CFAES



Division Forestry



Tip #3: Know what you have! A good inventory:

Will allow you to determine your Basis

Reduces the taxes that you pay on the proceeds from a future timber sale.

Help you determine growth

rates and rates of return

 Helps you to harvest when your trees are financially mature.



Division Forestr

CFAES

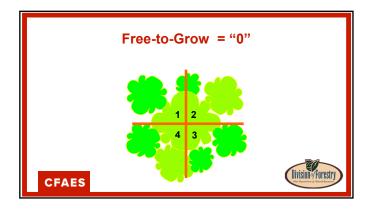
Tip # 4. Focus activities on the most productive stands and trees

 Crop Tree Management and Timber Stand Improvement (TSI) will be more effective

- Best return for time and money invested.
- Concentrates growth on most valuable trees

Also applies to non-timber forest products and wildlife management activities

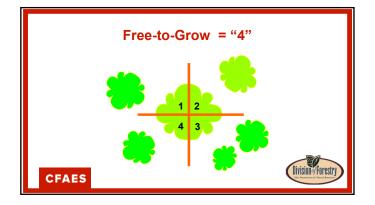





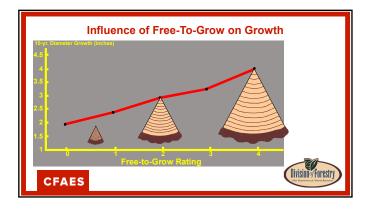
_











_



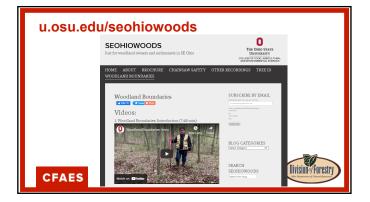





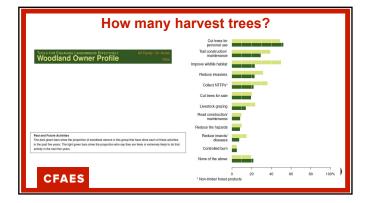












Tip # 6. Get professional forester assistance prior to a harvest

- · Will help to make sure that your objectives are not compromised
- Will help you to conserve your forest for future generations
 Focus on residual stand, regeneration and invasive Species
- Also, helps you to get a competitive price for the trees that you sell



Tip # 6. Get professional forester assistance prior to a harvest

At a minimum be sure that you:

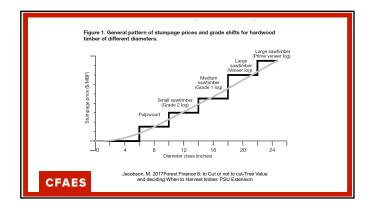
- Mark trees to be harvested
- Get at least 3 bids

CFAES

- Get paid prior to the harvest.
- Have a contract that protects you and your property.
- Make sure that Best Management Practices (BMP's) are followed
- Consider hiring a Master Logging Company

















Tip # 7. Keep informed

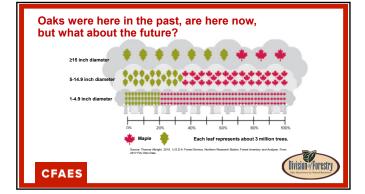
Know what forest health problems may be affecting your forest in the future. • Emerald Ash borer

- · Gypsy Moth
- Asian Longhorned Beetle
 Hemlock Wooly Adelgid
- Thousand Canker Disease
- Deer ImpactsInvasive Exotic Plants
- Lack of oak regeneration

Keep up with timber markets http://ohiowood.osu.edu






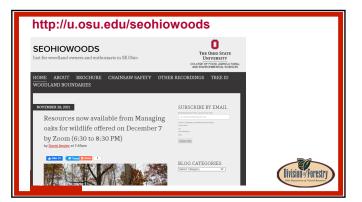


Tip # 7. Keep informed

- Join the your local woodland interest group or become a Tree Farmer.
- Attend Ohio Woodland Stewards classes, sign up for our newsletter •
- Search the Internet OSU Extension, Fact Sheets and other information •











Where to Get Help!

- OSU Extension
- ODNR Division of Forestry
- ODNR Division of Wildlife
- Soil and Water Conservation Districts
- Tree Farm



Questions?

Dave Apsley apsley.1@osu.edu

CFAES

John Kehn John.Kehn@dnr.ohio.gov





Division Forestry

Division Forestr